

Recreational Kanaks

The story behind our recreational kayaks is simple – fun on the water for everyone. Our recreational kayaks offer speed, control and comfort you'd never expect, with the manageability and stability you do. It's amazing how simplicity can make you so interesting.

SPECS:

Max Capacity: 150 lbs / 68 kg Length: 10' / 305 cm Width: 23" / 58 cm Deck Height: 10.5" / 26 cm Boat Weight: 26 lbs / 12 kg Cockpit Length: 28" / 71 cm Cockpit Width: 18" / 46 cm

FEATURES: Zone EXP Back Band Zone Seat Pads Zone Knee / Thigh Pads SlideLock Adjustable Foot Braces Bow Bungee Deck Rigging Soft Touch Handles



PRODIGY XS

A welcome addition to the Prodigy family of kayaks, this modest sized, light-weight, recreational boat makes it the perfect choice for smaller paddlers seeking feature rick options at an affordable price. With a focus on comfort, the Prodigy XS incorporates the Zone EXP Back Band with a Zone Seat Pad plus Zone Knee Pads for even more comfort and control!



SPECS:

Max Capacity: 275 lbs / 125 kg Length: 10' / 305 cm Width: 29.5" / 75 cm Deck Height: 15.25" / 39 cm Boat Weight: 42 lbs / 19 kg Cockpit Length: 51" / 130 cm Cockpit Width: 23" / 58 cm

FEATURES: Zone DLX Seat Zone Knee / Thigh Pads SlideLock Adjustable Foot Braces Stern Hatch Bungee Deck Rigging **Soft Touch Handles** Stern Bulkhead Skid Plate







PRODIGY 10.0

This is what made recreational kayaking such a popular outdoor pastime. From lakes to slow-moving rivers, the no-hassle Prodigy 10.0 is ready to get on the water, easy to throw on your car and easy to store. And it's affordable, so there's nothing keeping you from your active lifestyle. Top of the line seating and storage systems make the Prodigy 10.0 one of the most comfortable and best performing kayaks in its class.



SPECS:

Max Capacity: 350 lbs / 159 kg Length: 12'2" / 369 cm Width: 27.25" / 69 cm Deck Height: 15.25" / 39 cm Boat Weight: 53 lbs / 24 kg Cockpit Length: 51" / 130 cm Cockpit Width: 23" / 58 cm

FEATURES: Zone DLX Seat Zone Knee / Thigh Pads SlideLock Adjustable Foot Braces Stern Hatch Bungee Deck Rigging Comfort Carry Handles Stern Bulkhead Skid Plate

PRODIGY 12.0

Explore what's a little farther from land – load up the water-tight storage compartment for that all-day trip in a Prodigy 12.0. Or maybe just relax and bring your bird watching or fishing gear. Efficient performance and exceptional comfort in the upgraded seating and storage systems help you make the most of any day.



PRODIGY 13.5

Four-legged friends, welcome! The Prodigy 13.5 rounds out the series with the industry's first true companion kayak. The unique, over-sized cockpit, adjustable seating system and removable kid's seat make it ideal for paddling with a child, a dog or extra gear on calm, open water. The Prodigy 13.5 is versatile and built for stability, just the way the modern families need it to be.

PRODIGY 13.5 WITH RUDDER*



Max Capacity: 450 lbs / 205 kg Length: 13'6" / 411 cm Width: 28.5" / 72 cm Deck Height: 14.75" / 37 cm Boat Weight: 62 lbs / 28 kg w/ Rudder: 66 lbs / 30 kg Cockpit Length: 80" / 203 cm Cockpit Width: 20" / 51 cm

FEATURES:

Zone DLX Seat Zone Knee / Thigh Pads SlideLock Adjustable Foot Braces Stern Hatch Bow / Stern Bungee Deck Rigging Soft Touch Handles Stern Bulkhead Rudder Capable Skid Plate Paddle Park Kid's Seat

*Keepers Rudder Foot Brace BTS Rudder











PRODIGY II 14.5 WITH RUDDER*

More than a kayak with extra seats, The Prodigy II 14.5 is a completely unique experience with families and partners in mind. Outfitting features a pair of ergonomic and comfortable seats with thigh padding and multiple adjustment options for both paddlers, including an "on the fly" movable bow seat that adjusts to pets, kids, or to go solo. With performance inspired by the much-loved, swift and speedy Prodigy, it's the tandem everyone's been asking for.

PRODIGY II 14.5



Max Capacity: 550 lbs / 249 kg Length: 14'6" / 442 cm Width: 31.25" / 79 cm Deck Height: 15.75" / 40 cm Boat Weight: 73 lbs / 33 kg w/ Rudder: 77 lbs / 35 kg Cockpit Length: 90" / 229 cm Cockpit Width: 22.75" / 58 cm

FEATURES:

Zone DLX Seat Zone Knee / Thigh Pads Tandem Foot Braces (stern) SlideLock Adjustable Foot Braces (bow & solo position) Stern Hatch Bungee Deck Rigging **Soft Touch Handles**

Stern Bulkhead Skid Plate

Kid's Seat

*Tandem Foot Brace (stern) Keepers Rudder Foot Brace BTS Rudder











Max Capacity: 275 lbs / 125 kg Length: 10' / 305 cm Width: 29.5" / 75 cm Deck Height: 16.5" / 42 cm Boat Weight: 44 lbs / 20 kg Cockpit Length: 54.25" / 138 cm Cockpit Width: 23.25" / 59 cm

Comfort Seating System (CSS) Keepers Adjustable Foot Braces Bungee Deck Rigging Molded-In Bow & Stern Handles Molded-In Dashboard w/Bungee Tankwell w/ Self-Bailing Scupper Holes Molded-In Cupholder









IMPULSE 10.0

When it comes to versatility and simplicity, the Impulse is the best value around. From fishing to bird watching, or relaxing day cruising, this comfortable and light-weight kayak is the perfect fit for the on-the-go lifestyle. It's stable and zippy on all kinds of flatwater, packed with durable features like a self-draining tankwell, gear tray, and cupholder that you'd expect to find on pricier kayaks. The hardest part is picking your favorite color. The Impulse is ready to go, just



SPECS: Max Capacity: 350 lbs / 159 kg

Length: 13'5" / 409 cm Width: 29.5" / 75 cm Deck Height: 15.75" / 40 cm Boat Weight: 58 lbs / 26 kg Seating Well Length: 53" / 135 cm Seating Well Width: 22" / 56 cm

FEATURES:

High Back Sit-On-Top Seat Molded-In Kid's Seat Keepers Adjustable Foot Braces Bow and Center Hatches Tankwell with Bungee Paddle Park Molded-In Side Carry Handles Soft Touch Handles Rudder Capable Bungee on Bow Molded-In Cup Holder Drain Plug Self-Bailing Scupper Holes Skid Plate Thighstrap Attachment Loops



TRIUMPH 13.0

The Triumph is a breath of fresh air to the sit-on-top world, proving that performance is not something only offered in a sit-inside kayak. Evolved from the touring line, it is speedier and easier to paddle than other sit-on-top kayaks. The molded-in kid's seat, cup holder and ample flat locations add versatility and maintenance-free ease for fishing, camping, bird watching or any type of activity in the ocean swell, lakes, and rivers.



TRIBE 9.5

TRIBE 11.5

flat water like lakes and lazy rivers.

TRIBE 13.5

The Tribe 9.5 is an affordable, easy-going, great looking sit-on-top that performs terrifically in surf and rough ocean conditions, but is also speedy and maneuverable on flat water and lazy rivers. With side handles built-in, plus additional bow and stern handles, carrying and car topping is a breeze.

A great all-around sit-on-top for most any sized paddler, the added length on the Tribe 11.5 gives a boost of speed, extra storage

and even adventure potential over the smaller size. Beginners and veterans will find the Tribe a joy to paddle in both choppy and

Three is company in the Tribe 13.5 tandem. The versatile sit-on-top design features a three-seat configuration for up to two adults and

a small child or pet. Other features include self-bailing scupper tubes and bow and stern storage areas with bungees to safely secure

backpacks, picnic baskets, and coolers. You also have the option to paddle solo from the center seat - it's up to you!



Max Capacity: 300 lbs / 136 kg Length: 9'5" / 287 cm Width: 31.25" / 79 cm Deck Height: 16.25" / 41 cm Boat Weight: 46 lbs / 21 kg Seating Well Length: 53" / 135 cm Seating Well Width: 20.5" / 52 cm

FEATURES:

Molded-In Seat High Back Sit-On-Top Seat Molded-In Footwells Tankwells with Bungee Molded-In Side Handles Soft Touch Handles Skid Plate Stackable Self-Bailing Scupper Holes











SPECS:

Max Capacity: 350 lbs / 159 kg Length: 11'5" / 348 cm Width: 30.25" / 77 cm Deck Height: 16" / 41 cm Boat Weight: 52 lbs / 24 kg Seating Well Length: 53" / 135 cm Seating Well Width: 19" / 48 cm

FEATURES:

Molded-In Seat High Back Sit-On-Top Seat Molded-In Footwells Tankwells with Bungee Molded-In Side Handles **Soft Touch Handles** Skid Plate Stackable Self-Bailing Scupper Holes









Max Capacity: 500 lbs / 226 kg





Lenath: 13'5" / 408 cm Width: 33.75" / 86 cm Deck Height: 17" / 43 cm Boat Weight: 67 lbs / 30 kg Seating Well Length: (B) 52" / 132 cm

(S) 46.5" / 118 cm Seating Well Width: (B) 22" / 56 cm (S) 20" / 51 cm

FEATURES: Molded-In Seats High Back Sit-On-Top Seat (2) Small Molded-In Center Seat Molded-In Footwells Tankwells with Bungee Molded-In Side Handles Soft Touch Handles Skid Plate



Stackable





Self-Bailing Scupper Holes


















Touring Kayaks

Discover abounding possibilities and expanding environments in a Perception touring kayak. Predictable yet advanced performance takes beginners or experts a step beyond recreational kayaks. Surrendering to possibility never felt so liberating.

CAROLINA 12.0

From the popular Carolina series, this day or weekend tripper offers exceptional acceleration, stability, and speed in a soft chined, V-shaped hull. The 12-footer is easy to load while still offering plenty of dry storage to help you make the most of its versatile capabilities.



SPECS:

Max Capacity: 275 lbs / 125 kg Length: 12' / 366 cm Width: 26" / 66 cm Deck Height: 14.5" / 37 cm Boat Weight: 49 lbs / 22 kg Cockpit Length: 39.5" / 100 cm Cockpit Width: 21.5" / 55 cm

FEATURES:

Zone DLX Seat
Zone Knee / Thigh Pad
SlideLock Adjustable Foot Braces
Bow and Stern Hatches
Bungee Deck Rigging w/ Reflective
Static Perimeter Safety Line
Soft Touch Handles
Bow and Stern Bulkheads









CAROLINA 14.0 WITH RUDDER*

A little more can take you a long way in this 14-foot Carolina. More speed and even better tracking compliments the added storage space for longer distances or extended weekend camping. The optional rudder keeps windy conditions from standing in the way of your destination by giving added control.

CAROLINA 14.0



SDECS.

Max Capacity: 300 lbs / 136 kg Length: 14' / 427 cm Width: 24.5" / 62 cm Deck Height: 14.5" / 37 cm Boat Weight: 57 lbs / 26 kg no Rudder: 53 lbs / 24 kg Cockpit Length: 39.5" / 100 cm Cockpit Width: 21.5" / 55 cm

FEATURES:

Zone DLX Seat
Zone Knee / Thigh Pad
SlideLock Adjustable Foot Braces
Bow and Stern Hatches
Bungee Deck Rigging w/ Reflective
Static Perimeter Safety Line
Soft Touch Handles
Bow and Stern Bulkheads

*Keepers Rudder Foot Brace BTS Rudder









SPECS:

Max Capacity: 225 lbs / 102 kg Length: 10' / 305 cm Width: 26" / 66 cm Deck Height: 13" / 33 cm Boat Weight: 36 lbs / 16 kg Cockpit Length: 39.5" / 100 cm Cockpit Width: 22" / 56 cm

FEATURES: Zone DLX Seat Zone Knee / Thigh Pad SlideLock Adjustable Foot Braces Stern Hatch Bungee Deck Rigging Soft Touch Handles Stern Bulkhead



TRIBUTE 10.0

Roll up the yoga mat and take the workout to the outdoors! The Tribute is specially engineered for smaller framed paddlers, but unlike others in its class, maintains performance and roomy comfort. With good tracking, maneuverability, and surprising speed, there's no better recreational kayak for that cardio exercise or a full day of paddling.



TRIBUTE 12.0 AIRALITE

The rugged outdoors get a makeover with the sleek design of the Tribute 12.0 Airalite. And this time looks aren't deceiving, this one's a true performer with stiff, ultralight construction that gives great control and speed for smaller paddlers.



SPECS:

Max Capacity: 240 lbs / 109 kg Length: 12' / 366 cm Width: 24.5" / 62 cm Deck Height: 13.5" / 34 cm Boat Weight: 37 lbs / 17 kg Cockpit Length: 35" / 89 cm Cockpit Width: 19.5" / 49 cm

FEATURES:

Zone DLX Seat Zone Knee / Thigh Pad SlideLock Adjustable Foot Braces Kajaksport Stern Hatch Bungee Deck Rigging w/ Reflective Static Perimeter Safety Line Soft Touch Handles Stern Bulkhead



Max Capacity: 240 lbs / 109 kg Length: 12' / 366 cm Width: 24.5" / 62 cm Deck Height: 13.5" / 34 cm Boat Weight: 42 lbs / 19 kg Cockpit Length: 35" / 89 cm Cockpit Width: 19.5" / 49 cm

FEATURES: Zone DLX Seat Zone Knee / Thigh Pad SlideLock Adjustable Foot Braces Stern Hatch Bungee Deck Rigging w/ Reflective Static Perimeter Safety Line Soft Touch Handles Stern Bulkhead









TRIBUTE 12.0

A kayak that is ergonomically engineered for women or small paddlers that also offers sporty performance used to be unheard of. Today, the Tribute 12.0 continues to gain popularity as people experience effortless paddling in a manageable kayak sized just right for them.



TRIBUTE 14.0

You love that "just right" fit of the Tribute – now you just want a little more performance! The added length on the Tribute 14.0 gives a nice boost in speed, and the roomier cockpit and comfy outfitting make for fun, more efficient paddling on longer excursions than the smaller size.

TRIBUTE 14.0 WITH RUDDER*



Max Capacity: 250 lbs / 113 kg Length: 14' / 427 cm Width: 23.75" / 60 cm Deck Height: 13.75" / 34 cm Boat Weight: 48 lbs / 22 kg w/ Rudder: 52 lbs / 24 kg Cockpit Length: 35" / 89 cm Cockpit Width: 19.25" / 49 cm

FEATURES:

Zone DLX Seat Adjustable, Padded Thigh Braces SlideLock Adjustable Foot Braces Bow and Stern Hatches Bungee Deck Rigging w/ Reflective Static Perimeter Safety Line Soft Touch Handles Bow and Stern Bulkheads

*Keepers Rudder Foot Braces BTS Rudder









SPECS:

Max Capacity: 250 lbs / 114 kg Length: 11'7" / 353 cm Width: 25.75" / 65 cm Deck Height: 14.5" / 37 cm Boat Weight: 44 lbs / 20 kg Cockpit Length: 36" / 91 cm Cockpit Width: 20.25" / 51 cm

FEATURES: Zone DLX Seat Adjustable, Padded Thigh Braces SlideLock Adjustable Foot Braces Stern Hatch Bow / Stern Bungee Deck Rigging w/ Reflective Static Perimeter Safety Line Soft Touch Handles Stern Bulkhead Tru Trak Adjustable Skeg System





SPECS: Max Capacity: 300 lbs / 136 kg Length: 14'6" / 442 cm Width: 23.25" / 59 cm Deck Height: 13.5" / 34 cm Boat Weight: 54 lbs / 25 kg Cockpit Length: 35.25" / 90 cm Cockpit Width: 19.5" / 50 cm

FEATURES: Zone DLX Seat Adjustable, Padded Thigh Braces SlideLock Adjustable Foot Braces Bow and Stern Hatches Bow / Stern Bungee Deck Rigging w/ Reflective Static Perimeter Safety Line Soft Touch Handles Bow and Stern Bulkheads Tru Trak Adjustable Skeg System Rudder Capable







EXPRESSION 11.5 NEW 2013

For anyone seeking a stylish, comfortable boat to take out for an afternoon paddle, the all new Expression 11.5 is the ideal answer. A sleek crossover between a recreational and touring kayak, the Expression 11.5 features a stable and maneuverable design that is built to handle a multitude of water environments- from lakes and ponds to slow rivers and mild coastal waters.



EXPRESSION 14.5

The Expression 14.5 is for the adventure-seeker who wants the best of both touring and expedition kayaks: a fun, maneuverable daykayak that remains stable and predictable when loaded down with gear. The up-swept bow nose and peaked deck shed water quickly, adding speed and performance to the design. Pair with the Expression 15 for a perfect 'his' and 'hers' pair of kayaks.



SPECS:

Max Capacity: 325 lbs / 148 kg Length: 15' / 456 cm Width: 24" / 61 cm Deck Height: 14.5" / 37 cm Boat Weight: 57 lbs / 26 kg Cockpit Length: 35.25" / 90 cm Cockpit Width: 19.5" / 50 cm

FEATURES: Zone DLX Seat Adjustable, Padded Thigh Braces SlideLock Adjustable Foot Braces Bow and Stern Hatches Bow / Stern Bungee Deck Rigging w/ Reflective Static Perimeter Safety Line

Soft Touch Handles Bow and Stern Bulkheads Tru Trak Adjustable Skeg System

Rudder Capable

EXPRESSION 15.0

Like its smaller sister, the Expression 15.0 offers forgiving handling and stability expected of a touring design with the performance of an expedition kayak. The progressive rocker offers maneuverable handling for confident paddling in tight, technical waters and coastlines, while the slightly larger cockpit and additional length make it a little faster and roomier than the 14.5.





The story behind our recreational kayaks is simple – fun on the water for everyone. Our recreational kayaks offer speed, control and comfort you'd never expect, with the manageability and stability you do. It's amazing how simplicity can make you so interesting.

ESSENCE 16.5

The thrill and performance of expedition kayaking isn't just for experts. The predictable handling of the Essence 16.5 gives women or smaller paddlers all the tracking and maneuverability needed for that great expedition in a stable, comfortable package. Drop the skeg and open up a whole new level of excitement that pushes your abilities.



SPECS:

Max Capacity: 325 lbs / 147 kg Length: 16'6" / 503 cm Width: 22.25" / 57 cm Deck Height: 15.5" / 39 cm Boat Weight: 59 lbs / 27 kg Cockpit Length: 35" / 89 cm Cockpit Width: 19.5" / 49 cm

FEATURES: Zone EXP Seat

Adjustable, Padded Thigh Braces SlideLock Adjustable Foot Braces Bow, Stern & Center Day Hatch Bow / Stern Bungee Deck Rigging w/ Reflective Static Perimeter Safety Line Soft Touch Handles Bow, Center, & Stern Bulkheads Tru Trak Premium Skeg System Rudder Ready











If your expedition requires a map, then you're going to need the added speed, comfort, and storage found in the Essence 17.0. It's everything you need for that week-long, once in a lifetime trek, or a more exciting day on the water that can only be had with a design that's truly an extension of your body.



Max Capacity: 350 lbs / 159 kg Length: 17' / 518 cm Width: 23" / 58 cm Deck Height: 16.5" / 42 cm Boat Weight: 65 lbs / 30 kg Cockpit Length: 35" / 89 cm Cockpit Width: 19.5" / 49 cm

FEATURES:

Zone EXP Seat Adjustable, Padded Thigh Braces SlideLock Adjustable Foot Braces Bow, Stern Hatches & Center Day Hatch Bow / Stern Bungee Deck Rigging w/ Reflective Static Perimeter Safety Line Soft Touch Handles Bow, Center, and Stern Bulkheads Tru Trak Premium Skeg System Rudder Ready









Justicitus footbraces



SLIDELOCK™ FOOT BRACES

Pantented system delivers precision adjustment of footpegs for comfort and control is simple and convenient. Side located wands make it possible to reposition by hand on the fly without leaving the seat.



KEEPERS™ FOOT BRACES

Durable footpegs reposition smoothly to one of many length settings by reaching forward with your hands to engage with track. Featured on most sit-on-top and rudder models.





SOFT TOUCH HANDLES

Ergonomic handle conforms to the shape of your hand. The soft rubber underside delivers a secure and comfortable grip for easy loading, unloading, and carrying of your kayak.



COMFORT CARRY HANDLES

Comfortable handles conform to your hand, while the durable design ensures secure carrying of your kayak from one adventure to the next for years to come.

hatches



KAJAKSPORT HATCH COVERS

The industry standard in rugged hatches, the Kajak Sport offers a reliable, water tight seal from the combination of a double sealing design and next-gen material construction.



DUAL DENSITY HATCH COVERS

Durable push-on hatch covers make gear access easier than ever, while offering a true-fitting seal for exceptionally watertight storage.





BTS RUDDER

Take control and gain paddling efficiency in choppy conditions or in fast current. Ruddered kayak models come with the BTS Rudder kit preinstalled.



RUDDER READY MODELS

Many models ship "rudder ready" with internal tubing that houses rudder cables pre-installed for simple, rapid addition of after-market rudder kits.

seating systems



ZONE® DLX SEATING SYSTEM

Patented, multiple adjustment options for ultimate ergonomic support and fit for the touring paddler. Easily tuned components include flexible wings, leg support, and backrest.



ZONE® EXP SEATING SYSTEM

Trek to parts unknown without the punishment in our expedition grade outfitting. Patented, adjustable leg support, thigh braces, flexible wings, and back band are ergonomically designed for all day comfort.



TRU TRAK SKEG SYSTEMS

Durable construction and hydrofoil shape offer more efficient water mending for an overall improved paddling performance when deployed. The TruTrak Adjustable and TruTrak Premium skeg system enclosures have also been reengineered for even more durability.





HARMONY

Get the most of the kayaking experience with accessories and outfitting. Harmony offers a full selection of gear, from sprayskirts, to personal flotation, to dry storage and much more.

harmonygear.com



COMFORT SEATING SYSTEM (CSS)

Lightweight EVA foam seat pads and contoured, padded seat backs provide exceptional grip and comfort for pushing performance limits.



HIGH BACK SIT ON TOP SEAT

Adjustable, padded seat pad with high padded seat back for extra comfort.



ADVENTURE TECHNOLOGY

Don't let your paddle deter your quality experience with your Perception performance kayak. Adventure Technology's line of ergonomic, high performance paddles will complement your Perception to perfection. atpaddles.com



BOMBER GEAR

Premium sprayskirts and dry technical apparel for sea kayaking and touring. Features material bonding techniques that set the standard in innovation and durability. bombergear.com

| | han escore |
|---|--|
| 2 | 7 - 1 - 1 - 1 - 1 - 1 - 1 - 1 - 1 - 1 - |
| | |
| | |
| | |
| | |
| | 18" / 40 cm 18" / 40 cm 28" / 71 cm 28" / 71 cm N/A |
| | PRODIGY 23" / 58 cm 23" / 58 cm 151" / 130 cm 23" / 58 cm 17" / 43 cm |
| | PRODIGY XS 275 lbs / 125 kg 10' / 305 cm 29.3 / 73 sh. 24 kg 15.25" / 39 cm 31 / 305 cm 20" / 51 cm 17" / 43 cm |
| | PRODICY 12.0 350 lbs / 159 kg 12'2" / 369 cm 27.55" / 72 cm 62 lbs / 28 kg 14.75" / 37 cm 80" / 203 cm 20" / 51 cm 17 / 43 cm |
| | PRODIGY 13.5 450 lbs / 203 kg 4216" / 411 cm 28.5" / 72 cm 66 lbs / 30 kg 22.75" / 58 cm 10.5" / 27 cm |
| | PRODIGY 13.5 450 lbs / 203 kg 450 lbs / 203 kg 22.75" / 79 cm 73 lbs / 33 kg 15.75" / 40 cm 90" / 229 cm 22.75" / 58 cm 10.5" / 2/ cm |
| | 77 lbs / 35 kg 15.73 / 40 mg |
| | PRODIGY II 14.5 550 lbs / 247 kg 23" / 58 cm |
| | W/ NOSE 44 lbs / 20 kg 16.5" / 42 cm 54.23 / 100 54.23 |
| | 10' / 305 cm 29.3 / 70 cm 38" / 97 cm |
| | 58 lbs / 26 kg 15.75" / 40 cm 53" / 133 cm |
| | TRIUMF11 |
| | TRIUMPH 13.0 36" / 91 cm 36" / 91 cm 36" / 91 cm 17" / 43 cm |
| | EXPRESSION 25.75" / 65 cm 25.75" / 65 cm 25.75" / 65 cm 35.25 / 70 cm 35.25 / 70 cm 17" / 43 cm |
| | EXPRESSION 11.5 300 lbs / 136 kg 14/6" / 442 cm 23.23 7 57 lbs / 26 kg 14.5" / 37 cm 33.23 7 |
| | 20.5" / 52 cm 29" / 74 cm |
| | TDIRE 31 25" / 79 cm 46 lbs / 21 kg 16.25" / 41 cm 19" / 48 cm 40" / 102 cm |
| | TRIBE 9.5 300 lbs / 136 kg 95 / 250 cm 30.25" / 77 cm 52 lbs / 24 kg 16" / 41 cm (B) 52" / 132 cm (B) 22" / 56 cm 21.3 / 55 cm 21.3 / 55 cm 21.3 / 55 cm 22" / 51 cm |
| | 350 lbs / 159 kg 33.75" / 86 cm 67 lbs / 30 kg 7 (5) 46.5" / 116 cm (7) |
| | TRIBE 13.5 |
| | 145" / 37 cm 39.5" / 100 cm 17" / 43 cm |
| | CAROLINA 26" / 06 cm 26" / 06 cm 53 lbs / 24 kg 14.5" / 37 cm 39.5 / 100 cm 21.5" / 55 cm 17" / 43 cm |
| | CAROLINA 14.0 300 lbs / 136 kg 14' / 427 cm 24.5" / 62 cm 57 lbs / 26 kg 14.5" / 37 cm |
| | CAROLINA 14.0 300 lbs / 136 kg 14 / 42 / 57 cm |
| | W/ RUDDER 39.5" / 100 cm 39.5" / 100 cm 39.5" / 100 cm 10.5" / 27 cm |
| | TRIBUTE 225 lbs / 102 kg 10' / 305 cm 26" / 66 cm 42 lbs / 19 kg 13.5" / 34 cm 35" / 89 cm 19.5" / 49 cm 10" / 25 cm |
| | TRIBUTE 10.0 240 lbs / 109 kg |
| | TDIRI ITE 12.0 240 lbs / 109 kg 12 / 300 cm 17" / 43 cm |
| | AIRALITE 250 lbs / 113 kg 14' / 427 cm 23.75" / 60 cm 52 lbs / 24 kg 13.75" / 34 cm 35" / 67 cm |
| | TRIBUTE 1430 250 lbs / 113 kg 14' / 427 cm 250 lbs / 113 kg 14' / 42 |
| | RUDDER 19.5 747 cm 19.5 747 cm 17.5 749 cm 17.5 749 cm 17.5 749 cm 17.7 743 cm |
| | ESSENCE 22.25" / 57 cm 37 lbs / 30 kg 16.5" / 42 cm 35" / 89 cm |
| | ESSENCE 16.5 325 lbs / 147 kg 350 lbs / 159 kg 17' / 518 cm 23" / 58 cm 65 lbs / 30 kg 159 kg |

All Perception kayaks are designed and manufactured in the U.S.A. and are covered by 3-Year Limited Warranty. Some limitations apply. Visit www.perceptionkayaks.com for full details.

| - | |
|-------|-----------------------------------|
| エコ | |
| 12 :: | |
| A > | |
| エンエ | |
| > X L | |
| 1277 | |
| | 30W HATCH / TANK WELL WIDTH |

| | 53 | |
|------|-------|--|
| | HAT | |
| | 735 | |
| | LAG | |
| | ≥ Z Z | |
| | OAM | |
| 20 m | BFJ | |
| | | |

M F 3

| | N/A | N/A |
|---------------|-----|-----|
| N/A | N/A | N/A |
| N/A | N/A | N/A |
| 12" / 30 cm | N/A | N/A |
| 12" / 30 cm | N/A | N/A |
| | N/A | N/ |
| 10.5" / 27 cm | N/A | N |

| 12" / 30 cm | N/A | N/A |
|---------------|------------|-----|
| 12" / 30 cm | N/A | N/A |
| 10.5" / 27 cm | N/A N/A | |

| 16.25" / 41 cm | N/A | N/A |
|----------------|-------------|-------------|
| 15" / 38 cm | 17" / 43 cm | 12" / 30 cm |

| 12" / 30 cm 10.5" / 27 cm | 10.5" / 27 cm 10.5" / 27 cm 10.5" / 27 cm |
|---------------------------|---|
|---------------------------|---|

| 16" / 41 cm | 18.5" / 47 cm | 12.5" / 32 cm |
|---------------|---------------|---------------|
| 16" / 41 cm | 31" / 79 cm | 14.5" / 37 cm |
| 14.5" / 37 cm | 20.5" / 52 cm | 12" / 30 cm |

| 12" / 30 cm | 10.5" / 27 cm | 10.5" / 27 cm |
|-------------|---------------|---------------|
| 12" / 30 cm | 10.5" / 27 cm | 10.5" / 27 cm |
| 12" / 30 cm | 10.5" / 27 cm | 10.5" / 27 cm |

| 10.5" / 27 cm | N/A | N/A |
|---------------|---------------|---------------|
| 10.5" / 27 cm | N/A | N/A |
| 10" / 25 cm | N/A | N/A |
| 12" / 30 cm | 10.5" / 27 cm | 10.5" / 27 cm |
| 12" / 30 cm | 10.5" / 27 cm | 10.5" / 27 cm |

| 12" / 30 cm | | 10.5" / 27 cm 10.5" / 27 cm |
|-------------|--|--------------------------------|
|-------------|--|--------------------------------|

BOAT SPECS-

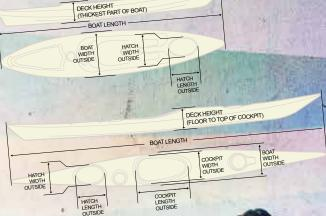
HOW WE GET THEM, WHAT THEY MEAN

Based on a fully assembled boat including all outfitting. (NOTE: Other companies may not include outfitting in their weight specifications.)

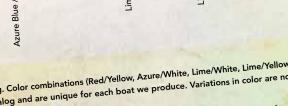
Field tests determine each model's capacity, with maximum being the greatest load the model can carry and still perform under typical conditions.

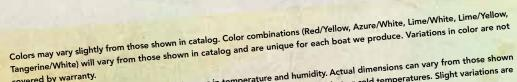
DIMENSIONS

Measured at points indicated by the accompanying diagrams.









ROTOMOLDED COLORS

Polyethylene expands and contracts with changes in temperature and humidity. Actual dimensions can vary from those shown royectnylene expands and contracts with changes in temperature and numidity. Actual dimensions can vary from those shown in the Specifications Chart due to molding process and/or exposure to extreme hot or cold temperatures. Slight variations are not covered by warranty.

Specifications and features are subject to change.



GLOBAL HEADQUARTERS

PERCEPTION

575 Mauldin Road, Suite 200 Greenville, SC 29607

Tel.: 888-525-2925 Fax: 888-373-1220 www.perceptionkayaks.com

INTERNATIONAL

VENEZUELA

Adrenalina Deportes Tel: +58 (212) 762 2284 E-mail: servicioalcliente@adrenalina.com

SOUTH AFRICA

Canoe & Kayak World Tel: +27 (0)11 807-8111 E-mail: info@canoekayak.co.za

UNITED KINGDOM, EUROPE

Perception Kayaks Tel: +44 1825 765 891 E-mail: info@perception.co.uk

JAPAN

Mont Bell Tel. +81 (0) 6 6531 4765 E-mail: int@montbell.com

AUSTRALIA

Paddle Pro Tel. +61 (0) 3 9546 7486 E-mail: sales@paddlepro.com.au

MEXICO

Boat Box Tel: +52 (555) 272 2132 E-mail: boatbox@boatbox.com.mx

CHILE

Rivers, Lakes, Oceans Tel: +56 9 85403329 E-mail: ian@riverslakesoceans.com

HONG KONG

Sai Sha Water Sports Tel. + (852)2792-8307 E-mail: info@sai-sha.com

ARGENTINA, URUGUAY

Broni S.A.

E-mail: info@perceptionkayaks.com.ar

NEW ZEALAND

Ferg's Kayaks Tel: +64 (0) 4499 8898

E-mail: retailwn@fergskayaks.co.nz

COSTA RICA

Rivers, Lakes, Oceans Tel. +506 833 6205 E-mail: riverslakesoceans@gmail.com

SOUTH KOREA

Songkang Canoe School Tel. +82 33 461 1659 E-mail: paddler66@yahoo.co.kr

PANAMA

Panama Paddle Center Tel. +(507) 390 3748 E-mail: info@paddlepanama.com





Mixed Sources

Production of in well-managed

Costs of the well-managed

Co

2013

Perception is a registered trademark of Confluence Watersports.

58000242