

2014 PRODUCT GUIDE



# ASPIRE 100

Easy handling and maneuverability with great stability, the 100 is sized perfectly to fit a female or small-framed paddler comfortably.

#### SPECIFICATIONS

Length	10' / 305 cm	Weight	44 lbs. / 20 kg
Width	27.5" / 70 cm	Capacity	300 lbs. / 136 kg
COLO	RS E		

### FEATURES

Phase 3 AirPro Thigh and Knee Padding SLIDELOCK FOOT BRACE SYSTEM Orbix Stern Hatch Stern Bulkhead BUNGEE DECK RIGGING COMFORT CARRY HANDLES MOLDED IN CONSOLE - 2 WAY WATER BOTTLE STORAGE AND GEAR TRAYS WITH BUNGEE Tru Trak Adjustable Skeg System Skid Plate



# ASPIRE 105

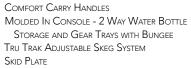
Sized for medium to larger sized paddlers, an excellent choice for paddlers looking for stability and the opportunity to expand beyond flat water.

#### **SPECIFICATIONS**

Width 29" / 74 cm Capacity 400 lbs. / 182	g	48 lbs. / 22 kg	Weight	10'6" / 320 cm	Length
Width 27 / 74 cm Capacity 400 103.7 102	kg	400 lbs. / 182 k	Capacity	29" / 74 cm	Width

# COLORS COLORS

FEATURES Phase 3 AirPro Thigh and Knee Padding SLIDELOCK FOOT BRACE SYSTEM Orbix Stern Hatch Stern Bulkhead BUNGEE DECK RIGGING





# **PUNGO 100**

Great things in a small package, this easy-tomanage kayak for smaller paddlers is packed with performance that's ideal for both novice and advanced users.

#### **SPECIFICATIONS**

Length	10' / 305 cm	Weight	47 lbs. / 21 kg
Width	30" / 76 cm	Capacity	300 lbs. / 136 kg



- FEATURES
- Phase 3 AirPro Thigh and Knee Padding SLIDELOCK FOOT BRACE SYSTEM Orbix Stern Hatch Stern Bulkhead BUNGEE DECK RIGGING COMFORT CARRY HANDLES



# **PUNGO 120**

The best-selling Pungo features an impressive balance of manageability, stability, speed, and comfort. Ample storage capacity, yet light enough to handle with ease.

#### SPECIFICATIONS

Length	12' / 366 cm	Weight	49 lbs. / 22 kg
Width	29" / 74 cm	Capacity	325 lbs. / 147 kg

COLORS E E E E

# FEATURES

Phase 3 AirPro Thigh and Knee Padding SLIDELOCK FOOT BRACE SYSTEM Orbix Stern Hatch Stern Bulkhead BUNGEE DECK RIGGING COMFORT CARRY HANDLES Kayak Konsole

# **PUNGO 140**

When the adventure calls for more, this kayak answers. Get the added speed and storage of a touring kayak, but with a spacious cockpit. Ideal for larger paddlers.

#### **SPECIFICATIONS**

Length	14' / 427 cm	Weight	58 lbs. / 26 kg
Width	28" / 71 cm	Capacity	350 lbs. / 159 k
COLO	RS 🔜 💼		

#### FEATURES

Phase 3 AirPro Thigh and Knee Padding SLIDELOCK FOOT BRACE SYSTEM BOW AND STERN ORBIX HATCHES BOW AND STERN BULKHEADS BUNGEE DECK RIGGING COMFORT CARRY HANDLES Kayak Konsole



58 lbs. / 26 kg 350 lbs. / 159 kg

# PAMLICO 1351

This best-selling tandem offers performance for pairs. The tandem outfitting system offers upgraded seating and adjustability options for more comfort and customization than ever before!

#### **SPECIFICATIONS**

Length	13'6" / 411 cm	Weight	72 lbs. / 33 kg
Width	31" / 79 cm	Capacity	500 lbs. / 227 kg

COLORS

#### **FEATURES**

Phase 3 AirPro Tandem SLIDING BOW SEAT Thigh and Knee Padding STERN ADJUSTABLE FOOT BRACE SYSTEM BOW SLIDELOCK FOOT BRACE SYSTEM Stern Bulkhead BUNGEE DECK RIGGING Comfort Carry Handles RUDDER READY

# PAMLICO 135Tw/rudder

Weight: 75 lbs. / 34 kg BTS Rudder





# PAMLICO 145T

Updated to complement the Pamlico 135T, this redesign features a signature rounded hull that delivers swift acceleration, helping you paddle longer distance faster.

#### SPECIFICATIONS

Length	14'6" / 442 cm	Weight	73 lbs. / 33 kg
Width	31" / 79 cm	Capacity	550 lbs. / 249 kg
COLO	RS 🗾 🗾		

#### FEATURES

Phase 3 AirPro Tandem SLIDING BOW SEAT Thigh and Knee Padding Stern Adjustable Foot Brace System BOW SLIDELOCK FOOT BRACE SYSTEM Orbix Stern Hatch Stern Bulkhead BUNGEE DECK RIGGING COMFORT CARRY HANDLES Rudder Ready Skid Plate

# PAMLICO 145T W/RUDDER

Weight: 77 lbs. / 35 kg BTS Rudder



This hybrid crossover combines the kayak paddling experience with exceptional stability and the capacity of a canoe. The dual seating option and the SlideTrax outfitting system create versatility for a variety of uses.

#### SPECIFICATIONS

Length	12' / 366 cm	Weight	64 lbs. / 29 kg
Width	30.25" / 77 cm	Capacity	400 lbs. / 181 kg
Width	30.25" / 77 cm	Capacity	400 lbs. / 181

## FEATURES

AIRPRO FREEDOM ELITE ELEVATED SEATING AREA Extended Thigh & Knee Padding SLIDELOCK FOOT BRACE SYSTEM BOW AND STERN TANKWELLS WITH ADJUSTABLE BUNGEE Partial Stern Bulkhead COMFORT CARRY HANDLES Rudder Ready SLIDETRAX ACCESSORY SYSTEM (TOP AND SIDE) Skid Plate Drain Plug



# **COMMANDER 140**

With even more storage space, leg room, capacity, and speed than the Commander 120, this is the ultimate hobby machine for the casual and the enthusiast.

#### SPECIFICATIONS

Length	14' / 427 cm	Weight	69 lbs. / 31 kg
Width	31" / 77 cm	Capacity	475 lbs. / 215 kg

COLORS COLORS

FEATURES AIRPRO FREEDOM ELITE ELEVATED SEATING AREA Extended Thigh & Knee Padding SLIDELOCK FOOT BRACE SYSTEM BOW AND STERN TANKWELLS WITH ADJUSTABLE BUNGEE Partial Stern Bulkhead COMFORT CARRY HANDLES Rudder Ready SLIDETRAX ACCESSORY SYSTEM (TOP AND SIDE) Skid Plate Drain Plug

# **RIDE 115**

This compact, sub 12-footer has everything paddlers, anglers and hobbyists dream about: massive capacity and storage, versatile performance and rock-solid stability.

#### **SPECIFICATIONS**

Width 33" / 84 cm Capacity 500 lbs. / 227 kg	Length	11'6" / 351 cm	Weight	76 lbs. / 34 kg
	Width	33" / 84 cm	Capacity	500 lbs. / 227 kg

COLORS E E E E 

#### FEATURES

PADDLE GROOVE WITH AIRPRO FREEDOM ELITE BUNGEE REMOVABLE / SLIDING SEAT RUDDER READY KEEPERS FOOT BRACE SYSTEM ORBIX BOW AND MIDSHIP HATCHES SELF-BAILING SCUPPER HOLES TANKWELL WITH BUNGEE PERFORMANCE CONTROL BUNGEE DECK RIGGING WITH SLIDING SEAT COMFORT CARRY HANDLES SLIDETRAX ON BOW

# **RIDE 115 ADVANCE**

Weight: 79 lbs. / 36 kg Phase 3 AirPro Advance REMOVABLE / ELEVEATED / SLIDING SEAT

# **RIDE 135 ADVANCE**

Designed to optimize performance and capacity with the latest innovations, including the Phase 3 AirPro Advance seating system and a wider, flatter standing platform.

## **SPECIFICATIONS**

Length	13'6" / 411 cm	Weight
Width	31.5" / 80 cm	Capacity
Colo	RS	

#### FEATURES

Phase 3 AirPro Advance REMOVABLE / ELEVEATED / SLIDING SEAT KEEPERS FOOT BRACE SYSTEM Orbix Bow and Midship Hatches Cupholder TANKWELL WITH BUNGEE BUNGEE DECK RIGGING COMFORT CARRY HANDLES

# **RIDE 135**

Weight: 82 lbs. / 37 kg AIRPRO FREEDOM ELITE

# RIDE 135 W/RUDDER

Weight: 85 lbs. / 39 kg BTS Rudder







85 lbs. / 39 kg 550 lbs. / 249 kg



PADDLE GROOVE WITH BUNGEE RUDDER READY SELF-BAILING SCUPPER HOLES PERFORMANCE CONTROL WITH SLIDING SEAT SLIDETRAX ON BOW



# **TARPON 100**

Versatile sit-on-top offers stunning performance for surf play, ponds, lakes, and bays. Larger tankwell boasts even more capacity than previous 14-foot models.

#### SPECIFICATIONS

Length	10' / 305 cm	Weight	55 lbs. / 25 kg
Width	30.5" / 77 cm	Capacity	325 lbs. / 147 kg

#### COLORS E E

#### FEATURES

PHASE 3 AIRPRO SIT-ON-TOP SEAT KEEPERS FOOT BRACE SYSTEM Orbix Bow and Midship Hatches TANKWELL WITH ADJUSTABLE BUNGEE COMFORT CARRY HANDLES Side Carry Handles with Paddle Holder SLIDETRAX ACCESSORY SYSTEM Self-bailing Scupper Holes Gear Storage Pockets CUPHOLDER

# LIGHT TOURING





The most popular Tarpon because of its manageable size. Efficient layout leaves plenty of room for paddlers and their gear, with features to accommodate a variety of hobbies.

#### **SPECIFICATIONS**



#### FEATURES

PHASE 3 AIRPRO SIT-ON-TOP SEAT KEEPERS FOOT BRACE SYSTEM TANKWELL WITH ADJUSTABLE BUNGEE Orbix Bow and Midship Hatches COMFORT CARRY HANDLES SIDE CARRY HANDLES WITH PADDLE HOLDER RUDDER READY SLIDETRAX ACCESSORY SYSTEM SELF-BAILING SCUPPER HOLES Gear Storage Pockets CUPHOLDER



# TARPON 140 W/RUDDER

Engineered to maintain stability and glide while extending gear capacity. Great performance in the convenience of a sit-on-top.

#### **SPECIFICATIONS**

Length	14' / 427 cm	Weight	71 lbs. / 32 kg
Width	28" / 71 cm	Capacity	375 lbs. / 170 kg
COLORS E E			

#### 

#### FEATURES

Gear Storage PHASE 3 AIRPRO SIT-ON-TOP SEAT Pockets KEEPERS FOOT BRACE SYSTEM CUPHOLDER TANKWELL WITH Adjustable Bungee BTS RUDDER Orbix Bow and Midship Hatches BUNGEE DECK RIGGING COMFORT CARRY HANDLES SIDE CARRY HANDLES with Paddle Holder SLIDETRAX ACCESSORY SYSTEM SELF-BAILING SCUPPER HOLES

# TARPON 140

Weight: 68 lbs. / 31 kg Rudder Ready



# TARPON 160 W/RUDDER

The ultimate destination kayak offers the most capacity and speed in the Tarpon line. Great paddling performance on flatwater as well as more choppy conditions.

#### **SPECIFICATIONS**





#### **FEATURES**

PHASE 3 AIRPRO SIT-ON-TOP SEAT GEAR STORAGE KEEPERS FOOT BRACE SYSTEM Pockets TANKWELL WITH CUPHOLDER Adjustable Bungee BTS RUDDER Orbix Bow and Midship Hatches BUNGEE DECK RIGGING COMFORT CARRY HANDLES Side Carry Handles with Paddle Holder SLIDETRAX ACCESSORY SYSTEM SELF-BAILING SCUPPER HOLES

# TARPON 160

Weight: 76 lbs. / 34 kg Rudder Ready



# **TSUNAMI SP**

Scaled design optimized for paddlers from 60-120 lbs. Impressive stability and speed great for novices or more advanced kayakers to hone their skills.

#### SPECIFICATIONS

Length	12' / 366 cm	Weight	38 lbs. / 17 kg
Width	21" / 53 cm	Capacity	180 lbs. / 82 kg
COLORS E			

#### FEATURES

Phase 3 AirPro Back Band PADDED THIGH BRACES SLIDELOCK FOOT BRACE SYSTEM Domed Bow and Stern Hatches BUNGEE DECK RIGGING WITH REFLECTIVE STATIC PERIMETER SAFETY LINE Soft Touch Handles

# **TSUNAMI 120**

Mid-range cockpit size with shorter length is versatile for day to weekend trips in streams to coastal regions to large lakes.

#### **SPECIFICATIONS**

Length	12' / 366 cm	Weight	ļ	
Width	25.5" / 65 cm	Capacity		
COLO	COLORS 🔜 💼			

#### FEATURES

Phase 3 AirPro Tour Adjustable Padded Thigh Braces SLIDELOCK FOOT BRACE SYSTEM Domed Bow and Stern Hatches Bow and Midship Bulkheads BUNGEE DECK RIGGING WITH REFLECTIVE STATIC PERIMETER SAFETY LINE SOFT TOUCH HANDLES Paddle Holder

<b>-</b>





50 lbs. / 23 kg

275 lbs. / 125 kg

# **TSUNAMI 125**

Swift and agile, the spacious cockpit and deeper hull is the ideal day tripper for larger paddlers. Excels in tight, twisting environments.

#### **SPECIFICATIONS**

Length	12'6" / 381 cm	Weight	51 lbs. / 23 kg
Width	26" / 66 cm	Capacity	300 lbs. / 136 kg
COLO	RS 🗾 📰		

#### FEATURES

Phase 3 AirPro Tour Adjustable Padded Thigh Braces SLIDELOCK FOOT BRACE SYSTEM Domed Bow and Stern Hatches Bow and Midship Bulkheads BUNGEE DECK RIGGING WITH REFLECTIVE STATIC PERIMETER SAFETY LINE SOFT TOUCH HANDLES Paddle Holder







# **TSUNAMI 135**

The lowered cockpit height and moderate length make this kayak an excellent performer, yet easy to manage. Ideal for female and small-framed paddlers.

#### SPECIFICATIONS

Length	13'6" / 411 cm	Weight	48 lbs. / 22 kg	
Width	23" / 58 cm	Capacity	275 lbs. / 125 kg	
COLORS				

#### FFATURES

Phase 3 AirPro Tour Adjustable Padded Thigh Braces SLIDELOCK FOOT BRACE SYSTEM Domed Bow, Midship, and Stern Hatches BOW AND MIDSHIP BULKHEADS BUNGEE DECK RIGGING WITH REFLECTIVE STATIC PERIMETER SAFETY LINE SOFT TOUCH HANDLES RUDDER READY

# TSUNAMI 135 W/RUDDER

Weight: 51 lbs. / 23 kg KEEPERS RUDDER FOOT BRACE SYSTEM BTS RUDDER

# TSUNAMI 135 PRO

COLORS COLORS

One of the most popular touring kayaks for female and small-framed paddlers is also available in the sleek, premium composite PRO series. Stable and responsive, perfect for all-day or all-weekend treks.

#### SPECIFICATIONS

Length	13'6" / 411 cm	Weight	49 lbs. / 22 kg
Width	23" / 58 cm	Capacity	275 lbs. / 125 kg

#### FEATURES

Phase 3 AirPro Tour Adjustable Padded Thigh Braces SLIDELOCK FOOT BRACE SYSTEM KAJAKSPORT BOW, MIDSHIP, AND STERN HATCHES BOW AND MIDSHIP BULKHEADS BUNGEE DECK RIGGING WITH REFLECTIVE STATIC PERIMETER SAFETY LINE SOFT TOUCH HANDLES Rudder Ready



A step up from the 135 in storage space, capacity and speed, this wildly popular, versatile kayak offers a balanced fit that all skill levels can enjoy.

#### **SPECIFICATIONS**

Length	14' / 427 cm	Weight	53 lbs. / 24 kg
Width	24" / 61 cm	Capacity	300 lbs. / 136 kg
COLO	RS 🗾 📰		

#### FEATURES

Phase 3 AirPro Tour Adjustable Padded Thigh Braces SLIDELOCK FOOT BRACE SYSTEM Domed Bow, Midship, and Stern Hatches Bow and Midship Bulkheads BUNGEE DECK RIGGING WITH REFLECTIVE STATIC PERIMETER SAFETY LINE SOFT TOUCH HANDLES Paddle Holder RUDDER READY

# TSUNAMI 140 W/RUDDER

Weight: 56 lbs. / 25 kg KEEPERS RUDDER FOOT BRACE SYSTEM BTS Rudder

# TSUNAMI 140 PRO

The most accessible and exciting touring style on the market is also available in the lightweight and efficient PRO composite construction. The 140 PRO is versatile performer and offers a balanced cockpit size.

#### **SPECIFICATIONS**

Length	14' / 427 cm	Weight	55 lbs. / 25 kg
Width	24" / 61 cm	Capacity	300 lbs. / 136 kg
COLO	RS		

#### FEATURES

Phase 3 AirPro Tour Adjustable Padded Thigh Braces SLIDELOCK FOOT BRACE SYSTEM KAJAKSPORT BOW, MIDSHIP, AND STERN HATCHES BOW AND MIDSHIP BULKHEADS BUNGEE DECK RIGGING WITH REFLECTIVE STATIC PERIMETER SAFETY LINE SOFT TOUCH HANDLES Rudder Ready

# TSUNAMI 145 W/RUDDER

Ample cockpit size and length without loss of performance make this the choice for larger paddlers desiring extra gear storage capacity.

#### **SPECIFICATIONS**

Length	14'6" / 442 cm	Weight
Width	24.5" / 62 cm	Capacity
COLORS		

#### **FEATURES**

Phase 3 AirPro Tour Adjustable Padded Thigh Braces KEEPERS RUDDER FOOT BRACE SYSTEM Domed Bow, Midship, and Stern Hatches BOW AND MIDSHIP BULKHEADS BUNGEE DECK RIGGING WITH REFLECTIVE STATIC PERIMETER SAFETY LINE SOFT TOUCH HANDLES Paddle Holder BTS RUDDER

# **TSUNAMI 145**

Weight: 56 lbs. / 25 kg SLIDELOCK FOOT BRACE SYSTEM RUDDER READY





59 lbs. / 27 kg

350 lbs. / 159 kg



### NEW FOCUS 145 W/RUDDER

For petite intermediate paddlers ready to up their skills a notch, the sleek Focus 145 delivers a blend of stability and predictability with unparalleled tracking and speed on still lakes and choppy waters alike.

#### **SPECIFICATIONS**

Length	14'5" / 439 cm	Weight	53 lbs. / 24 kg
Width	22.5" / 57 cm	Capacity	275 lbs. / 125 kg
COLO	RS		

# **FEATURES**

PHASE 3 AIRPRO XP Adjustable Padded Thigh Braces KEEPERS RUDDER FOOT BRACE SYSTEM Domed Bow, Midship, and Stern Hatches Bow and Midship Bulkheads BUNGEE DECK RIGGING WITH REFLECTIVE STATIC PERIMETER SAFETY LINE SOFT TOUCH HANDLES BTS RUDDER

# FOCUS 145

Weight: 50 lbs. / 23 kg SLIDELOCK FOOT BRACE SYSTEM Rudder Ready

# NEW FOCUS 150 W/RUDDER

Introducing the Focus 150, a sleek, modern touring design for the mid-sized paddler. It caters to the assertive intermediate paddler looking to take their skills - and their adventures - to the next level.

#### **SPECIFICATIONS**

Length	15' / 457 cm	Weight	55 lbs. / 25 kg
Width	23" / 58 cm	Capacity	325 lbs. / 148 kg
COLO	RS		

#### FEATURES

Phase 3 AirPro XP Adjustable Padded Thigh Braces Keepers Rudder Foot Brace System Domed Bow, Midship, and Stern Hatches Bow and Midship Bulkheads BUNGEE DECK RIGGING WITH REFLECTIVE STATIC PERIMETER SAFETY LINE Soft Touch Handles BTS RUDDER

# **FOCUS 150**

9

Weight: 52 lbs. / 24 kg SLIDELOCK FOOT BRACE SYSTEM Rudder Ready



# FOCUS 155 W/RUDDER

For the full-sized paddler or mid-sized paddler carrying heavy gear, the Focus 155 blends the stability and predictability of the Tsunami with the speed and efficiency of the Tempest.

#### SPECIFICATIONS

Length	15'6" / 472 cm	Weight	57 lbs. / 26 kg
Width	23.5" / 59 cm	Capacity	350 lbs. / 159 kg
COLO	RS		

#### FEATURES

Phase 3 AirPro XP Adjustable Padded Thigh Braces Keepers Rudder Foot Brace System Domed Bow, Midship, and Stern Hatches Bow and Midship Bulkheads BUNGEE DECK RIGGING WITH REFLECTIVE Static Perimeter Safety Line Soft Touch Handles BTS RUDDER

# FOCUS 155

Weight: 54 lbs. / 25 kg SLIDELOCK FOOT BRACE SYSTEM Rudder Ready



# ZEPHYR 155

Smaller-framed paddlers enjoy maximum control with a tighter-fitting, lowered deck. Balanced performance makes it the ultimate day or weekend explorer.

#### **SPECIFICATIONS**

Length	15'6" / 472 cm	Weight	52 lbs. / 24 kg
Width	22.5" / 57 cm	Capacity	275 lbs. / 125 kg

#### FEATURES

Phase 3 AirPro XP Adjustable Padded Thigh Braces SLIDELOCK FOOT BRACE SYSTEM Domed Bow, Midship, and Stern Hatches BOW, MIDSHIP, AND STERN BULKHEADS BUNGEE DECK RIGGING WITH REFLECTIVE Static Perimeter Safety Line SOFT TOUCH HANDLES TRUTRAK PREMIUM SKEG SYSTEM COMPASS RECESS

COLORS



COLORS COLORS

Composite materials enhance the Zephyr's technical performance capabilities with sleek, rigid construction.

#### SPECIFICATIONS

Length	15'6" / 472 cm	Weight	55 lbs. / 25 kg
Width	22.5" / 57 cm	Capacity	275 lbs. / 125 kg

FEATURES Phase 3 AirPro XP Adjustable Padded Thigh Braces SLIDELOCK FOOT BRACE SYSTEM KAJAKSPORT BOW, MIDSHIP, AND STERN HATCHES BOW, MIDSHIP, AND STERN BULKHEADS BUNGEE DECK RIGGING WITH REFLECTIVE Static Perimeter Safety Line Soft Touch Handles PREMIUM SKEG SYSTEM Compass Recess

## ZEPHYR 160

When "calm" isn't marked on your map, this is the kayak with the performance to test your skill limits. Ideal for larger paddlers.

#### SPECIFICATIONS

Length	16' / 488 cm	Weight
Width	23" / 58 cm	Capacity
COLO	RS 🗾 📃	

#### FEATURES

Phase 3 AirPro XP Adjustable Padded Thigh Braces SLIDELOCK FOOT BRACE SYSTEM Domed Bow, Midship, and Stern Hatches BOW, MIDSHIP, AND STERN BULKHEADS BUNGEE DECK RIGGING WITH REFLECTIVE STATIC PERIMETER SAFETY LINE SOFT TOUCH HANDLES TruTrak Premium Skeg System COMPASS RECESS



54 lbs. / 25 kg

300 lbs. / 136 kg

# ZEPHYR 160 PRO

Striking design and comfort can't hide the performance capabilities of this kayak. Increased size and capacity is combined with rigid compostie construction.

#### SPECIFICATIONS

Length	16' / 488 cm	Weight	57 lbs. / 26 kg
Width	23" / 58 cm	Capacity	300 lbs. / 136 kg

#### COLORS COLORS

#### FEATURES

PHASE 3 AIRPRO XP Adjustable Padded Thigh Braces SLIDELOCK FOOT BRACE SYSTEM KAJAKSPORT BOW, MIDSHIP, AND STERN HATCHES BOW, MIDSHIP, AND STERN BULKHEADS BUNGEE DECK RIGGING WITH REFLECTIVE STATIC PERIMETER SAFETY LINE Soft Touch Handles PREMIUM SKEG SYSTEM Compass Recess







# TSUNAMI 160

This ultra-comfortable kayak offers more speed and stability than others in its class. Rudder adds additional tracking for day trips to full expeditions.

#### SPECIFICATIONS

Length	16' / 488 cm	Weight	58 lbs. / 26 kg
Width	23.5" / 59 cm	Capacity	325 lbs. / 147 kg
COLO	RS		

#### FEATURES

Phase 3 AirPro XP Adjustable Padded Thigh Braces SLIDELOCK FOOT BRACE SYSTEM Domed Bow, Midship, and Stern Hatches BOW, MIDSHIP, AND STERN BULKHEADS BUNGEE DECK RIGGING WITH REFLECTIVE STATIC PERIMETER SAFETY LINE SOFT TOUCH HANDLES Rudder Ready

# TSUNAMI 160 W/RUDDER

Weight: 61 lbs. / 28 kg KEEPERS RUDDER FOOT BRACE SYSTEM BTS RUDDER



Rigid construction from a sophisticated composite layup translates into even better performance and a beautiful, long lasting finish.

#### SPECIFICATIONS

Length	16' / 488 cm	Weight	59 lbs. / 27 kg
Width	23.5" / 59 cm	Capacity	325 lbs. / 147 kg
COLO	RS		

#### FEATURES

Phase 3 AirPro XP Adjustable Padded Thigh Braces Keepers Rudder Foot Brace System KAJAKSPORT BOW, MIDSHIP, AND STERN HATCHES BOW, MIDSHIP, AND STERN BULKHEADS BUNGEE DECK RIGGING WITH REFLECTIVE STATIC PERIMETER SAFETY LINE SOFT TOUCH HANDLES BTS RUDDER

# TSUNAMI 165

More than capable for a weekend trip, added depth is suitable for mid-to-larger sized paddlers while maintaining speed and efficiency necessary for longer distances.

#### **SPECIFICATIONS**

Length	16'6" / 500 cm	Weight	63 lbs. / 29 kg
Width	23.75" / 60 cm	Capacity	350 lbs. / 159 kg

#### FEATURES Phase 3 AirPro XP

Adjustable Padded Thigh Braces SLIDELOCK FOOT BRACE SYSTEM Domed Bow, Midship, and Stern Hatches BOW, MIDSHIP, AND STERN BULKHEADS BUNGEE DECK RIGGING WITH REFLECTIVE STATIC PERIMETER SAFETY LINE SOFT TOUCH HANDLES Rudder Ready

COLORS E

# TSUNAMI 165 W/RUDDER

Weight: 66 lbs. / 30 kg KEEPERS RUDDER FOOT BRACE SYSTEM BTS RUDDER

# TSUNAMI 165 PRO W/RUDDER

Engineered for single or multi-day capacity, this composite edition handles agitated water and weather conditions with increased performance.

#### **SPECIFICATIONS**

COLORS COLORS

Length	16'6" / 500 cm	Weight	61 lbs. / 28 kg
Width	23.75" / 60 cm	Capacity	350 lbs. / 159 kg

#### FEATURES

PHASE 3 AIRPRO XP Adjustable Padded Thigh Braces KEEPERS RUDDER FOOT BRACE SYSTEM KAJAKSPORT BOW, MIDSHIP, AND STERN HATCHES BOW, MIDSHIP, AND STERN BULKHEADS BUNGEE DECK RIGGING WITH REFLECTIVE STATIC PERIMETER SAFETY LINE SOFT TOUCH HANDLES BTS RUDDER

# TSUNAMI 175 W/RUDDER

The most storage capacity of the Tsunami line, it's the ultimate voyage machine for larger paddlers. Rudder increases control in variable conditions.

#### **SPECIFICATIONS**

Length	17'6" / 528 cm	Weight
Width	24" / 61 cm	Capacity
COLO	RS	

#### FEATURES

Phase 3 AirPro XP Adjustable Padded Thigh Braces KEEPERS RUDDER FOOT BRACE SYSTEM Domed Bow, Midship, and Stern Hatches BOW, MIDSHIP, AND STERN BULKHEADS BUNGEE DECK RIGGING WITH REFLECTIVE Static Perimeter Safety Line SOFT TOUCH HANDLES BTS RUDDER

# **TSUNAMI 175**

Weight: 68 lbs. / 31 kg SLIDELOCK FOOT BRACE SYSTEM Rudder Ready





# TSUNAMI 175 PRO W/RUDDER

Get the benefits of maximum storage capacity and increased weight efficiency from the lightweight composite construction.

#### **SPECIFICATIONS**

Length	17'6" / 528 cm	Weight	63 lbs. / 29 kg
Width	24" / 61 cm	Capacity	400 lbs. / 181 kg

#### COLORS COLORS

#### FEATURES

PHASE 3 AIRPRO XP Adjustable Padded Thigh Braces Keepers Rudder Foot Brace System KAJAKSPORT BOW, MIDSHIP, AND STERN HATCHES BOW, MIDSHIP, AND STERN BULKHEADS BUNGEE DECK RIGGING WITH REFLECTIVE STATIC Perimeter Safety Line SOFT TOUCH HANDLES BTS RUDDER

65 lbs. / 29 kg

400 lbs. / 181 kg







Signature performance, but designed for paddlers with a smaller frame, this kayak features a lower deck, narrow beam, and slightly shorter length.

#### SPECIFICATIONS

Length	'6" / 503 cm	Weight	55 lbs. / 25 kg
Width 21.	.5" / 55 cm	Capacity	300 lbs. / 136 kg

# COLORS

### FEATURES

Phase 3 AirPro XP Adjustable Padded Thigh Braces SlideLock Foot Brace System Domed Bow, Midship, and Stern Hatches BOW, MIDSHIP, AND STERN BULKHEADS BUNGEE DECK RIGGING WITH REFLECTIVE Static Perimeter Safety Line Soft Touch Handles TruTrak Premium Skeg System Bow Compass Recess

# **TEMPEST 165 PRO**

COLORS COLORS

Beautiful aesthetic and enhanced performance from composite construction make this one of the most acclaimed sea kayaks on the market.

#### SPECIFICATIONS

Length	16'6" / 503 cm	Weight	57 lbs. / 26 kg
Width	21.5" / 55 cm	Capacity	300 lbs. / 136 kg

#### FEATURES

Phase 3 AirPro XP Adjustable Padded Thigh Braces SLIDELOCK FOOT BRACE SYSTEM KAJAKSPORT BOW, MIDSHIP, AND STERN HATCHES BOW, MIDSHIP, AND STERN BULKHEADS BUNGEE DECK RIGGING WITH REFLECTIVE Static Perimeter Safety Line Soft Touch Handles PREMIUM SKEG SYSTEM BOW COMPASS RECESS



Mid-sized paddlers will relish the fusion of performance capabilities in this award-winning kayak.

#### SPECIFICATIONS

Length	17' / 518 cm	Weight	57 lbs. / 26 kg
Width	22" / 56 cm	Capacity	325 lbs. / 147 kg

# FEATURES

Phase 3 AirPro XP Adjustable Padded Thigh Braces SLIDELOCK FOOT BRACE SYSTEM Domed Bow, Midship, and Stern Hatches BOW, MIDSHIP, AND STERN BULKHEADS BUNGEE DECK RIGGING WITH REFLECTIVE STATIC PERIMETER SAFETY LINE SOFT TOUCH HANDLES TruTrak Premium Skeg System BOW COMPASS RECESS

COLORS



# TEMPEST 170 PRO

Composite material construction and innovative hull design make for the ultimate expedition kayak for those who need to push their limits.

#### SPECIFICATIONS

Length	17' / 518 cm	Weight	59 lbs. / 27 kg
Width	22" / 56 cm	Capacity	325 lbs. / 147 kg

COLORS COLORS

#### FEATURES

Phase 3 AirPro XP Adjustable Padded Thigh Braces SLIDELOCK FOOT BRACE SYSTEM KAJAKSPORT BOW, MIDSHIP, AND STERN HATCHES BOW, MIDSHIP, AND STERN BULKHEADS BUNGEE DECK RIGGING WITH REFLECTIVE STATIC PERIMETER SAFETY LINE SOFT TOUCH HANDLES PREMIUM SKEG SYSTEM BOW COMPASS RECESS

# **TEMPEST 180 PRO**

For larger kayakers, the lengthiest Tempest is balanced by lightweight material. More capacity for gear, this stunning kayak longs for uncharted waters.

#### **SPECIFICATIONS**

Length	18' / 549 cm	Weight	ł
Width	23" / 58 cm	Capacity	4
COLO	RS 📃		

#### FEATURES

Phase 3 AirPro XP Adjustable Padded Thigh Braces SLIDELOCK FOOT BRACE SYSTEM KAJAKSPORT BOW, MIDSHIP, AND STERN HATCHES BOW, MIDSHIP, AND STERN BULKHEADS BUNGEE DECK RIGGING WITH REFLECTIVE STATIC PERIMETER SAFETY LINE SOFT TOUCH HANDLES PREMIUM SKEG SYSTEM BOW COMPASS RECESS



64 lbs. / 29 kg

400 lbs. / 181 kg

# **OUTFITTING**

# AIRPRO PHASE 3° AIRPRO

Whether it's another cove to explore, the curiosity of what's beyond the next bend, or just an amazing sunset - there's always a reason to stay out on the water a little longer. An uncomfortable seat shouldn't be a reason not to.

The Wilderness Systems patented Phase 3 AirPro seating system is designed with innovative features that add comfort and adjustability, simply to keep you paddling.

Ergonomic elements have been added to all aspects of the AirPro. The contoured seat and seat backs have been designed with increased comfort in mind. Multiple-sized holes in the special foam padding produce varying densities to provide extra cushioning along the spine and under the legs while comfortably supporting the sit bones. The flexible back rest features a cutaway for spinal support and a dynamic structural design that conforms to and moves with your back; the seat's leg lifter area has a softer edge and is contoured under your thighs. The AirPro also features a carefully selected material over the perforated foam, greatly improving ventilation so you and your seat breathe and dry out quickly.

PHASE 3° AIRPRO



# PHASE 3° AIRPRO SOT

### **FEATURES & BENEFITS**

- Groundbreaking seat back design flexes to support the paddler, providing back stability without limiting the paddler's stroke
- Large comfort holes allow ventilation for air flow while providing cushioning to hard contact areas under the legs and along the spine
- Smaller holes on the backrest provide ventilation and increased support to the oblique muscles while the holes in the seat pad support the sit bones and provide drainage for water
- A clean, refined look of luxury performance is achieved with crisp lines, technical materials and hidden pad attachment methods
- Web straps located on both sides of the paddler allow the seat to be pulled forward for support while paddling or reclined for relaxation
- The central controls allow for adjustment of the leg lifter and seat back height
- Ergonomic, scalloped leg lifter design with a 3D contoured seat pad that cradles the paddler's legs removing pressure and increasing blood flow
- The mesh bag is the perfect place for a water bottle, camera, gear or excess adjustment straps

**KAJAK SPORT** 

HATCH COVERS

FOOT BRACES




The industry standard in rugged hatches, the Kajak Sport offers a reliable, watertight seal from the combination of a double sealing design and next-gen material construction

**KEEPERS** 

rudder models

BLADETRACKINGSYSTEM

#### **ORBIX LOCKING**



Innovative "turn-and-lock" hinged hatch cover makes gear access an easy affair. Latching cover with a tight seal is just as easy, simply lock in place with the lever.

SLIDELOCK"



Durable footpegs reposition smoothly to Patented, precision adjustment of footpegs for comfort and control is simple and one of many length settings by reaching convenient. Side located wands make it forward with your hands to engage with track. Featured on most sit-on-top and possible to reposition by hand on the fly without leaving the seat.

#### **RUDDER READY MODELS**



Many models ship "rudder ready" with in windy and choppy conditions or in fast internal tubing that houses rudder cables current. Rudder kayak models come with pre-installed for simple, rapid addition of after-market rudder kits.

#### SKEG SYSTEMS

the BTS Rudder kit pre-installed.





Performance and reliability are at the heart of our skeg systems. Durable construction and hydrofoil shape offer more efficient water mending for an overall improved paddling performance when deployed. The system enclosure was designed for more durability, with the blade housing design now being easier to perform any repairs needed over time.



SKEG



**SSORIES** шÌ  $\cup$ Ū  $\triangleleft$ 

SEATINGSYSTEMS



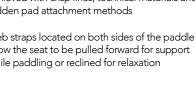
PHASE 3° AIRPRO ADVANCE

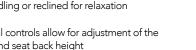


### **AIRPRO FREEDOM ELITE: RIDE/COMMANDER**

PHASE 3° AIRPRO TOUR









Take control and gain paddling efficiency



#### DOMED



Durable push-on hatch covers make gear access easier than ever, while offering even drier storage from a true fitting, watertight seal.

#### SOFTTOUCH&COMFORT CARRY



Ergonomic handles conform to the hand shape. Handle construction materials deliver a secure and comfortable grip. Loading, unloading, and carrying a kayak is easier than ever







HANDLE

#### **KAYAK KONSOLE**



Carry your gear with the easy access center console. Includes Orbix locking hatch, universal cup holder, mesh pocket, and gear trays with plenty of dry storage space.

#### A wide range of accessories are available online:

Harmony is our trusted provider of quality paddling accessories, helping you get the most out of your kayak and your day on the water.

#### harmonygear.com

A premium kayak should be propelled by a premium paddle. Adventure Technology paddles offer the highest level of performance and quality – a perfect complement to your Wilderness Systems kayak.

#### atpaddles.com

Bomber Gear's premium line of dry wear, base layers, sprayskirts, and more is designed to meet the demands of all paddlers, keeping them warm, dry, comfortable - and most importantly - paddling all bombergear.com vear-round.

harmony





# **BOAT SPECS** HOW WE GET THEM, WHAT THEY MEAN

#### WEIGHT

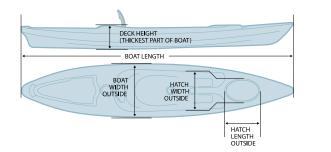
Average based on a fully assembled boat including all outfitting. (NOTE: <u>Other companies may not include</u> outfitting in their weight specifications.) Due to variances in production actual weights may vary +/- 2 lbs.

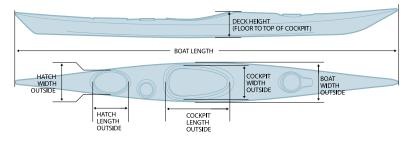
#### CAPACITY

Field tests determine each model's capacity, with maximum being the greatest load the model can carry and still perform under typical conditions.

#### DIMENSIONS

Measured at points indicated by the accompanying diagrams. Touring boat depths are measured from the floor of the boat to the top of the cockpit.





ASPIRE	ASPIRE				COC	KPIT	STERN HATCH		BOW HATCH		MAX
	LENGTH	WIDTH	WEIGHT	DEPTH	LENGTH	WIDTH	LENGTH	WIDTH	LENGTH	WIDTH	CAPACITY
Aspire 100	10' / 305 cm	27.5" / 70 cm	44 lbs. / 20 kg	14" / 36 cm	49" / 124 cm	22.25" / 57 cm	16.25" / 41 cm	10.75" / 27 cm	NA	NA	300 lbs. / 136 kg
Aspire 105	10'6" / 320 cm	29" / 74 cm	48 lbs. / 22 kg	15.5" / 39 cm	51.5" / 131 cm	23.5" / 60 cm	16.25" / 41 cm	10.75" / 27 cm	NA	NA	400 lbs. / 182 kg

PUNGO				COCKPIT		STERN HATCH		BOW HATCH		MAX	
	LENGTH	WIDTH	WEIGHT	DEPTH	LENGTH	WIDTH	LENGTH	WIDTH	LENGTH	WIDTH	CAPACITY
Pungo 100	10' / 305 cm	30" / 76 cm	47 lbs. / 21 kg	13" / 33 cm	47.5" / 121 cm	22" / 56 cm	16.25" / 41 cm	10.75" / 27 cm	NA	NA	300 lbs. / 136 kg
Pungo 120	12' / 366 cm	29" / 74 cm	49 lbs. / 22 kg	13" / 33 cm	57" / 145 cm	22" / 56 cm	16.25" / 41 cm	10.75" / 27 cm	NA	NA	325 lbs. / 147 kg
Pungo 140	14' / 427 cm	28" / 71 cm	58 lbs. / 26 kg	13" / 33 cm	57" / 145 cm	22" / 56 cm	16.25" / 41 cm	10.75" / 27 cm	8.5" / 22 cm	8.5" / 22 cm	350 lbs. / 159 kg

PAMLICO				COCKPIT		STERN HATCH		BOW HATCH		MAX	
	LENGTH	WIDTH	WEIGHT	DEPTH	LENGTH	WIDTH	LENGTH	WIDTH	LENGTH	WIDTH	CAPACITY
Pamlico 135T	13'6" / 411 cm	31" / 79 cm	72 lbs. / 33 kg*	14" / 36 cm	90" / 229 cm	24" / 61 cm	8.5" / 22 cm	8.5" / 22 cm	NA	NA	500 lbs. / 227 kg
Pamlico 145T	14'6" / 442 cm	31" / 79 cm	73 lbs. / 33 kg*	16" / 41 cm	90" / 229 cm	22.75" / 58 cm	8.5" / 22 cm	8.5" / 22 cm	NA	NA	550 lbs. / 249 kg
*For Rudder versio	ns of these models, ad	d 4 lbs.									

COMMANDER			SEATING AREA		STERN TANKWELL		BOW TANKWELL		MAX		
	LENGTH	WIDTH	WEIGHT	DEPTH	LENGTH	WIDTH	LENGTH	WIDTH	LENGTH	WIDTH	CAPACITY
Commander 120	12' / 366 cm	30.25" / 77 cm	64 lbs. / 29 kg*	13.5" / 34 cm	55" / 140 cm	20.5" / 52 cm	39" / 99 cm	20.25" / 51.5 cm	16.5" / 42 cm	15.5" / 39 cm	400 lbs. / 181 kg
Commander 140	14' / 427 cm	31" / 77 cm	69 lbs. / 31 kg*	14" / 35 cm	55" / 140 cm	20.5" / 52 cm	50" / 127 cm	20.25" / 51.5 cm	16.5" / 42 cm	15.5" / 39 cm	475 lbs. / 215 kg

RIDE	RIDE		SEATING AREA		STERN TANKWELL		MIDSHIP HATCH		BOW HATCH		MAX		
	LENGTH	WIDTH	WEIGHT	DEPTH	LENGTH	WIDTH	LENGTH	WIDTH	LENGTH	WIDTH	LENGTH	WIDTH	CAPACITY
Ride 115	11'6"/351 cm	33" / 84 cm	76 lbs. / 34 kg	16.5" / 42 cm	67" / 170 cm	21.5" / 55 cm	31" / 79 cm	17.5" / 44 cm	8.5" / 22 cm	8.5" / 22 cm	16.25" / 41 cm	10.75" / 27 cm	500 lbs. / 227 kg
Ride 115 Advance	11'6"/351 cm	33" / 84 cm	79 lbs. / 36 kg	16.5" / 42 cm	67" / 170 cm	21.5" / 55 cm	31" / 79 cm	17.5" / 44 cm	8.5" / 22 cm	8.5" / 22 cm	16.25" / 41 cm	10.75" / 27 cm	500 lbs. / 227 kg
Ride 135	13'6"/411 cm	31.5" / 80 cm	82 lbs. / 37 kg*	16.25" / 41 cm	67" / 170 cm	21.5" / 55 cm	43" / 109 cm	17.5" / 44 cm	8.5" / 22 cm	8.5" / 22 cm	16.25" / 41 cm	10.75" / 27 cm	550 lbs. / 249 kg
Ride 135 Advance	13'6"/411 cm	31.5" / 80 cm	85 lbs. / 39 kg	16.25" / 41 cm	67" / 170 cm	21.5" / 55 cm	43" / 109 cm	17.5" / 44 cm	8.5" / 22 cm	8.5" / 22 cm	16.25" / 41 cm	10.75" / 27 cm	550 lbs. / 249 kg
*For Rudder versions o	f these models ad	d 4 lbs							_				

TARPON	ARPON		SEATIN	SEATING AREA		STERN TANKWELL		MIDSHIP HATCH		BOW HATCH			
	LENGTH	WIDTH	WEIGHT	DEPTH	LENGTH	WIDTH	LENGTH	WIDTH	LENGTH	WIDTH	LENGTH	WIDTH	CAPACITY
Tarpon 100	10' / 305 cm	30.5" / 77 cm	55 lbs. / 25 kg	15.25" / 39 cm	52" / 132 cm	20" / 51 cm	31" / 79 cm	18" / 46 cm	8.5" / 22 cm	8.5" / 22 cm	8.5" / 22 cm	8.5" / 22 cm	325 lbs. / 147 kg
Tarpon 120	12'3" / 373 cm	30" / 76 cm	63 lbs. / 29 kg	13.75" / 35 cm	52" / 132 cm	20" / 51 cm	42" / 107 cm	18" / 46 cm	8.5" / 22 cm	8.5" / 22 cm	16.25" / 41 cm	10.75" / 27 cm	350 lbs. / 159 kg
Tarpon 140	14' / 427 cm	28" / 71 cm	68 lbs. / 31 kg*	14.5" / 37 cm	52" / 132 cm	20" / 51 cm	50" / 127 cm	18" / 46 cm	8.5" / 22 cm	8.5" / 22 cm	16.25" / 41 cm	10.75" / 27 cm	375 lbs. / 170 kg
Tarpon 160	16' / 488 cm	28" / 71 cm	76 lbs. / 34 kg*	13.75" / 35 cm	52" / 132 cm	20" / 51 cm	55" / 140 cm	18" / 46 cm	8.5" / 22 cm	8.5" / 22 cm	16.25" / 41 cm	10.75" / 27 cm	375 lbs. / 170 kg

\*For Rudder versions of these models, add 4 lbs.

All Wilderness Systems kayaks are designed and manufactured in the U.S.A., excluding composite-construction Pro models.

Colors may vary slightly from those shown in catalog. Color combinations (Camo, Desert Camo, Dusk, and Mango) will vary from those shown in catalog and are unique for each boat we produce. Variations in color are not covered by warranty.

Polyethylene expands and contracts with changes in temperature and humidity. Actual dimensions can vary from those shown in the Specifications Chart due to molding process and/or exposure to extreme hot or cold temperatures. Slight variations are not covered by warranty.

### COLORS

		and large	21	
BLUE	DUSK	DESERT CAMO	CAMO	LIME
MANGO	OLIVE	RED	SAND	YELLOW



TSUNAMI					COC	KPIT	STERN	HATCH	BOW H	HATCH	MAX
	LENGTH	WIDTH	WEIGHT	DEPTH	LENGTH	WIDTH	LENGTH	WIDTH	LENGTH	WIDTH	CAPACITY
Tsunami SP	12' / 366 cm	21" / 53 cm	38 lbs. / 17 kg	12" / 30 cm	32" / 81 cm	18" / 46 cm	10" / 25 cm	10" / 25 cm	10" / 25 cm	10" / 25 cm	180 lbs. / 82 kg
Tsunami 120	12' / 366 cm	25.5" / 65 cm	50 lbs. / 23 kg	15.25" / 39 cm	35.5" / 90 cm	19" / 49 cm	18.5" / 47 cm	12.5" / 32 cm	10" / 25 cm	10" / 25 cm	275 lbs. / 125 kg
Tsunami 125	12'6" / 381 cm	26" / 66 cm	51 lbs. / 23 kg	16" / 41 cm	36" / 91 cm	20" / 51 cm	18.5" / 47 cm	12.5" / 32 cm	10" / 25 cm	10" / 25 cm	300 lbs. /136 kg
Tsunami 135	13'6" / 411 cm	23" / 58 cm	48 lbs. / 22 kg*	14.5" / 37 cm	35" / 89 cm	18.5" / 47 cm	18.5" / 47 cm	12.5" / 32 cm	10" / 25 cm	10" / 25 cm	275 lbs. / 125 kg
Tsunami 135 PRO	13'6" / 411 cm	23" / 58 cm	49 lbs. / 22 kg*	14.5" / 37 cm	35" / 89 cm	18.5" / 47 cm	18.5" / 47 cm	12.5" / 32 cm	10" / 25 cm	10" / 25 cm	275 lbs. / 125 kg
Tsunami 140	14' / 427 cm	24" / 61 cm	53 lbs. / 24 kg*	15.25" / 39 cm	35.5" / 90 cm	19.5" / 49 cm	18.5" / 47 cm	12.5" / 32 cm	10" / 25 cm	10" / 25 cm	300 lbs. /136 kg
Tsunami 140 PRO	14' / 427 cm	24" / 61 cm	55 lbs. / 25 kg*	15.25" / 39 cm	35.5" / 90 cm	19.5" / 49 cm	18.5" / 47 cm	12.5" / 32 cm	10" / 25 cm	10" / 25 cm	300 lbs. /136 kg
Tsunami 145	14'6" / 442 cm	24.5" / 62 cm	56 lbs. / 25 kg*	16" / 41 cm	35.5" / 90 cm	19.5" / 49 cm	18.5" / 47 cm	12.5" / 32 cm	10" / 25 cm	10" / 25 cm	350 lbs. / 159 kg
Tsunami 160	16' / 488 cm	23.5" / 59 cm	58 lbs. / 26 kg*	14.75" / 38 cm	35" / 89 cm	18.75" / 48 cm	18.5" / 47 cm	12.5" / 32 cm	10" / 25 cm	10" / 25 cm	325 lbs. / 147 kg
Tsunami 160 PRO	16' / 488 cm	23.5" / 59 cm	59 lbs. / 27 kg**	14.75" / 38 cm	35" / 89 cm	19" / 48 cm	17.75" / 45 cm	13" / 32 cm	10" / 25 cm	10" / 25 cm	325 lbs. / 147 kg
Tsunami 165	16'6" / 500 cm	23.75" / 60 cm	63 lbs. / 29 kg*	15" / 38 cm	35.5" / 90 cm	19.25" / 49 cm	18.5" / 47 cm	12.5" / 32 cm	10" / 25 cm	10" / 25 cm	350 lbs. / 159 kg
Tsunami 165 PRO	16'6" / 500 cm	23.75" / 60 cm	61 lbs. / 28 kg**	15" / 38 cm	35" / 89 cm	19" / 48 cm	17.75" / 45 cm	13" / 32 cm	10" / 25 cm	10" / 25 cm	350 lbs. / 159 kg
Tsunami 175	17'6" / 528 cm	24" / 61 cm	65 lbs. / 29 kg*	15.75" / 40 cm	36" / 91 cm	20" / 51 cm	18.5" / 47 cm	12.5" / 32 cm	10" / 25 cm	10" / 25 cm	400 lbs. / 181 kg
Tsunami 175 PRO	17'6" / 528 cm	24" / 61 cm	63 lbs. / 29 kg**	15.75" / 40 cm	36" / 91 cm	20" / 51 cm	17.75" / 45 cm	13" / 32 cm	10" / 25 cm	10" / 25 cm	400 lbs. / 181 kg

\*For Rudder versions of these models, add 4 lbs. \*\*Tsunami 160, 165 & 175 PRO models come standard with rudder.

FOCUS					COCKPIT		STERN HATCH		MIDSHIP HATCH		BOW HATCH		MAX
	LENGTH	WIDTH	WEIGHT	DEPTH	LENGTH	WIDTH	LENGTH	WIDTH	LENGTH	WIDTH	LENGTH	WIDTH	CAPACITY
Focus 145	14'5" / 439 cm	22.5" / 57 cm	50 lbs. / 23 kg	13" / 33 cm	35" / 89 cm	19" / 48 cm	18.5" / 47 cm	12.5" / 32 cm	6" / 15 cm	6" /15 cm	10" / 25 cm	10" / 25 cm	275 lbs. / 125 kg
Focus 150	15' / 457 cm	23" / 58 cm	52 lbs. / 24 kg	13.75" / 35 cm	35" / 89 cm	19" / 48 cm	18.5" / 47 cm	12.5" / 32 cm	6" / 15 cm	6" /15 cm	10" / 25 cm	10" / 25 cm	325 lbs. / 148 kg
Focus 155	15'6" / 472 cm	23.5" / 59 cm	54 lbs. / 25 kg	14.25" / 36 cm	36" / 91 cm	20.5" / 52 cm	18.5" / 47 cm	12.5" / 32 cm	6" / 15 cm	6" /15 cm	10" / 25 cm	10" / 25 cm	350 lbs. / 159 kg
*For Rudder versions of these models, add 4 lbs.													

TEMPEST					COCKPIT		STERN HATCH		BOW HATCH		MAX
	LENGTH	WIDTH	WEIGHT	DEPTH	LENGTH	WIDTH	LENGTH	WIDTH	LENGTH	WIDTH	CAPACITY
Tempest 165	16'6" / 503 cm	21.5" / 55 cm	55 lbs. / 25 kg	12.5" / 32 cm	34" / 86 cm	18" / 46 cm	18.5" / 47 cm	12.5" / 32 cm	10" / 25 cm	10" / 25 cm	300 lbs. / 136 kg
Tempest 165 PRO	16'6" / 503 cm	21.5" / 55 cm	57 lbs. / 26 kg	12.5" / 32 cm	34" / 86 cm	18" / 46 cm	17.75" / 45 cm	13" / 32 cm	10" / 25 cm	10" / 25 cm	300 lbs. / 136 kg
Tempest 170	17' / 518 cm	22" / 56 cm	57 lbs. / 26 kg	13.5" / 34 cm	34" / 86 cm	18" / 46 cm	18.5" / 47 cm	12.5" / 32 cm	10" / 25 cm	10" / 25 cm	325 lbs. / 147 kg
Tempest 170 PRO	17' / 518 cm	22" / 56 cm	59 lbs. / 27 kg	13.5" / 34 cm	34" / 86 cm	18" / 46 cm	17.5" / 45 cm	13" / 32 cm	10" / 25 cm	10" / 25 cm	325 lbs. / 147 kg
Tempest 180 PRO	18' / 549 cm	23" / 58 cm	64 lbs. / 29 kg	14" / 36 cm	36" / 91 cm	20" / 51 cm	17.5" / 45 cm	13" / 32 cm	10" / 25 cm	10" / 25 cm	400 lbs. / 181 kg

ZEPHYR				COCKPIT		STERN HATCH		BOW HATCH		MAX	
	LENGTH	WIDTH	WEIGHT	DEPTH	LENGTH	WIDTH	LENGTH	WIDTH	LENGTH	WIDTH	CAPACITY
Zephyr 155	15'6" / 472 cm	22.5" / 57 cm	52 lbs. / 24 kg	16" / 41 cm	35.5" / 90 cm	19" / 48 cm	18.5" / 47 cm	12.5" / 32 cm	10" / 25 cm	10" / 25 cm	275 lbs. / 125 kg
Zephyr 155 PRO	15'6" / 472 cm	22.5" / 57 cm	55 lbs. / 25 kg	16" / 41 cm	35.5" / 90 cm	19" / 48 cm	17.75" / 45 cm	13" / 32 cm	10" / 25 cm	10" / 25 cm	275 lbs. / 125 kg
Zephyr 160	16' / 488 cm	23" / 58 cm	54 lbs. / 25 kg	17" / 43 cm	35.5" / 90 cm	19" / 48 cm	18.5" / 47 cm	12.5" / 32 cm	10" / 25 cm	10" / 25 cm	300 lbs. / 136 kg
Zephyr 160 PRO	16' / 488 cm	23" / 58 cm	57 lbs. / 26 kg	17" / 43 cm	35.5" / 90 cm	19" / 48 cm	17.75" / 45 cm	13" / 32 cm	10" / 25 cm	10" / 25 cm	300 lbs. / 136 kg

All Wilderness Systems kayaks are covered by a Limited Lifetime Warranty. Some limitations apply. Visit www.WildernessSystems.com for full details.

# **BOAT SPECIFICATIONS**

# COMPOSITE (PRO) (DECK/TRIM/HULL)

MANGO BLACK/ WHITE





#### GLOBAL HEADQUARTERS

WILDERNESS SYSTEMS 575 Mauldin Road, Suite 200 Greenville, SC 29607

Tel.: 888-525-2925 Fax: 888-373-1220 www.WildernessSystems.com

INTERNATIONAL NEW ZEALAND Ferg's Kayaks Tel: +64 (0) 4499 8898 <u>E-m</u>ail: retailwn@fergskayaks.co.nz

VENEZUELA Adrenalina Deportes Tel: +58 (212) 762 2284 E-mail: servicioalcliente@adrenalina.com

GERMANY, SWITZERLAND, AUSTRIA, FRANCE, CZECH REPUBLIC, SLOVAKIA, SLOVENIA, POLAND, ITALY, DENMARK Blue And White GmbH Tel: +49 803690630 E-mail: info@kajak.de

NORWAY Bull Ski & Kajakk Tel: +47 (67) 55 52 60 E-mail: olav@bull-ski-kajakk.no

SOUTH AFRICA Canoe & Kayak World Tel: +27 (0)11 807-8111 E-mail: info@canoekayak.co.za

ARGENTINA, URUGUAY Broni S.A. E-mail: info@wildernesskayaks.com.ar

NETHERLANDS, BELGIUM, LUXEMBOURG Kanocentrum Arjan Bloem Tel: +31 (0)75-621 8805 E-mail: info@kajak.nl

JAPAN Mont Bell Tel: +81 (0) 6 6531 4765 Email: int@montbell.com

SPAIN Outdoor Kayak Tel: +34 973 662 092 E-mail: info@outdoorkayak.com AUSTRALIA Paddle Pro Tel: +61 (0) 3 9546 7486 E-mail: sales@paddlepro.com.au

REPUBLIC OF IRELAND, NORTHERN IRELAND Progressive Distribution Tel: +353-87-2228767 E-mail: info@progressivedistribution.ie

RUSSIA Three Elements, LLC Tel: +7 (495) 232-97-91 Email: df@paddler.ru

SOUTH KOREA Songkang Canoe school Tel: +82 33 461 1659 E-mail: paddler66@yahoo.co.kr

MEXICO Boat Box Tel: +52 (55) 5272 2132 <u>E-mail: b</u>oatbox@boatbox.com.mx

UNITED KINGDOM EXCEPT NORTHERN IRELAND Palm Equipment International Ltd. Tel: +44 1275 798100 E-mail: info@wildernesssystems.co.uk

GREECE Fun Ocean Company Tel: +30 (210) 8081982 E-mail: info@funocean-kayak.gr

FINLAND, SWEDEN Bear & Water Tel: + 358 (0)10-4236 900 E-mail: sale@bearwater.fi

CHILE Rivers, Lakes, Oceans Tel: +56 9 85403329 E-mail: ian@riverslakesoceans.com PORTUGAL Naturacromia Tel: +351 (21) 7276339 Email: info@yupik.com.pt

ISRAEL Optimist Marine Tel: +972-522-694862. E-mail: optimist@optimist.co.il

TURKEY Orofin Wave Sports Tel: +90-216-449-0174 E-mail: cem@orofin.com

COSTA RICA Rivers, Lakes, Oceans Tel: +506 833 6205 E-mail: riverslakesoceans@gmail.com

THAILAND Outdoor Heaven Tel: +6681 817 2118 E-mail: tatrawee@thailandoutdoor.com

PANAMA Panama Paddle Center Tel: +(507) 390 3748 E-mail: info@paddlepanama.com

CHINA Amphilon Trading, Inc. Tel: +86 10 84545519 E-mail: info@amphilon.com

UKRAINE Pobeach-kayaks Tel: +380979677576 E-mail: info@pobeach-kayaks.com





58000255